



# DELUXE STAINESS STEEL TRAFFIC RANGE

The unbreakable Deluxe Stainless Steel convex mirror is tough and durable and can withstand extreme weather conditions. The shallower curve of the mirror face means you can observe high speed traffic much more safely without risk of damage from projectile objects such as rocks or vandalism. The galvanised steel Clamp bracket is designed for pole mounting. The Deluxe model can be strategically positioned anywhere a driver's field of vision is obstructed, such as blind corners, a concealed entry or exit and hard to see intersections.



## SPECIFICATIONS:

| PART<br>NO. | SIZE | * VIEW<br>DISTANCE | MIRROR FACE          | BACK       | POLE<br>FITTINGS | BRACKET<br>LENGTH | MOUNTING<br>HOLES |
|-------------|------|--------------------|----------------------|------------|------------------|-------------------|-------------------|
| 66066C      | 24"  | Up to 140'         | .9mm Stainless Steel | 10mm Vinyl | 3" Clamp         | 10"               | None              |
| 66087C      | 32″  | Up to 200'         | .9mm Stainless Stee  | 10mm Vinyl | 3" Clamp         | 10"               | None              |
| 66445C      | 40"  | Up to 220'         | 1mm Stainless Steel  | 10mm Vinyl | 3" Clamp         | 10″               | None              |

<sup>\*</sup> View Distance is the combined distance from the observer to the mirror PLUS the distance from the mirror to the area being viewed.

## **SUITABLE USES:**

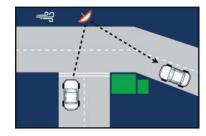
- Road and Traffic Safety
- Coastal areas
- Harsh Weather Conditions
- Vandal Prone Parking Lots
- Outdoor Security

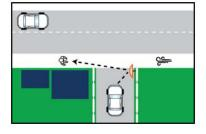


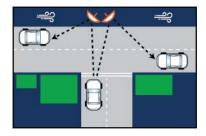
Pole Not Included



Optional Wall Adaptor









## SOCIAL MEDIA



🕟 Benmirr1

duravision\_convex\_mirrors

in bennett-mirror-technologies



### **CONTACT US**

West Bridgewater

MA 02379
T: 781-344-8459
: mirrors@bennettmirror.com



#### **5 YEAR WARRANTY**

Manufactured using the highest quality materials to provide a higher level of safety and longer lasting products